
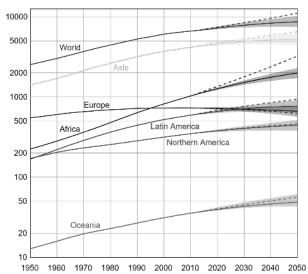
Development Strategy of Slovenia 2030

KPI setting, why and how in 2018















17 Sustainable development goals







































Slovenia's report on achieving the UN goals,

New York, July 2017

The SDG Index











Rank	Country	Score			
1	Sweden	85.6			
2	Denmark	84.2			
3	Finland	84.0			
4	Norway	83.9			
5	Czech Republic	81.9			
6	Germany	81.7			
7	Austria	81.4			
8	Switzerland	81.2			
9	Slovenia	80.5			
10	France	80.3			
11	Japan	80.2			
12	Belgium	80.0			
13	Netherlands	79.9			
14	Iceland	79.3			
15	Estonia	78.6			
16	United Kingdom	78.3			
17	Canada	78.0			
18	Hungary	78.0			
19	Ireland	77.9			
20	New Zealand	77.6			
21	Belarus	77.1			
22	Malta	77.0			
23	Slovak Republic	76.9			
24	Croatia	76.9			









SLOVENIA

▼ OVERALL PERFORMANCE

Index score

Regional average score





SDG Global rank



Sustainable Development Report 2022

The SDG Index





















OVERALL PERFORMANCE

COUNTRY RANKING

SLOVENIA

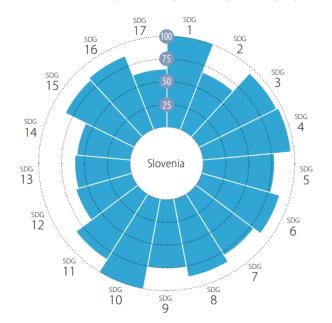
15/163

COUNTRY SCORE



REGIONAL AVERAGE: 77.2

AVERAGE PERFORMANCE BY SDG



Development of Slovenia



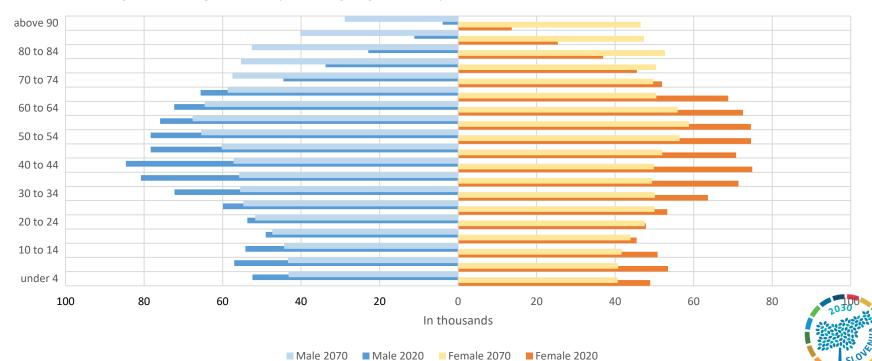




Starting points of development

Slovenia is already achieving favorable results in some development areas, but in others it is lagging behind more developed countries. Therefore, in order to further improve the welfare of the population, it is necessary to address in particular:

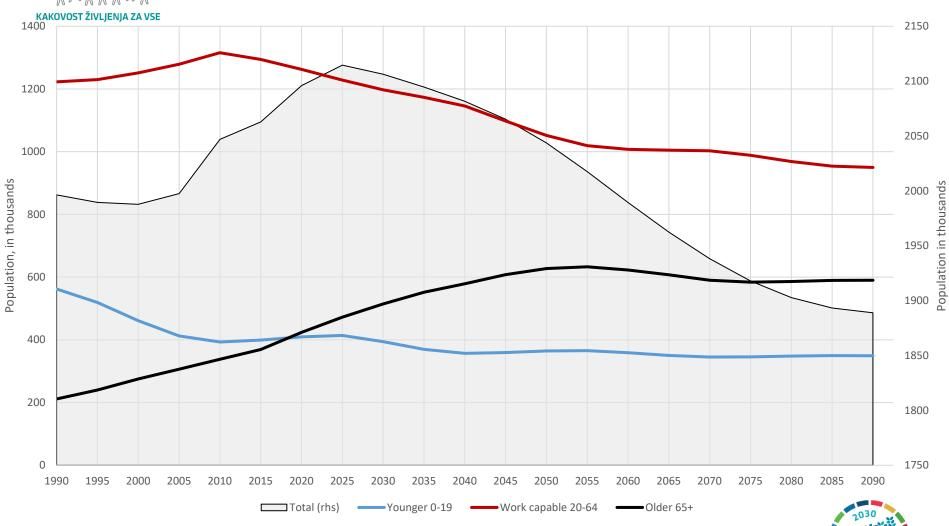
- low productivity of the Slovenian economy,
- challenges brought on by an aging society.



Data source: Eurostat.



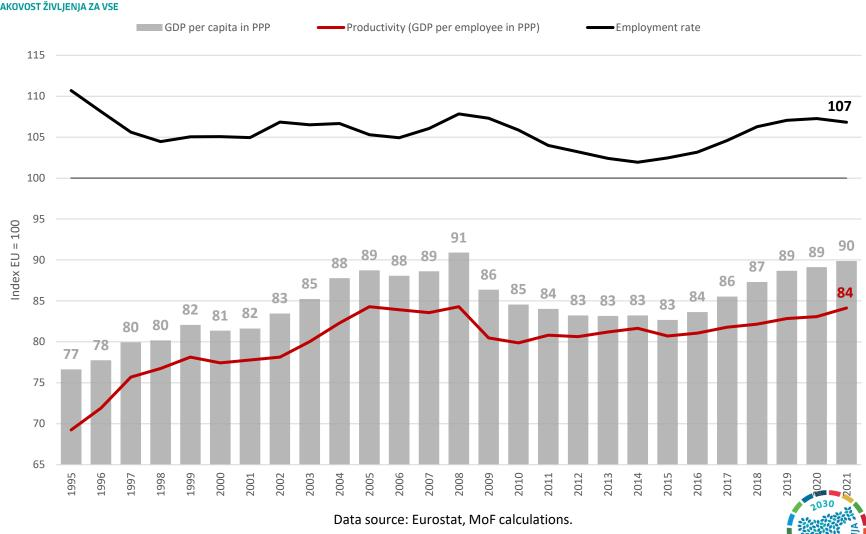
Challenges brought on by an aging society



Data source: SURS (1990-2020); Eurostat (2025-2090).



Low productivity of the Slovenian economy





New development strategy of Slovenia

Why?

- Changed global conditions and Slovenia's different development starting point after the crisis.
- Expiration of the previous development strategy (2005 2013)
- The goal of the SMC DeSUS SD coalition agreement (2014 2018)

How?

- It was created in the coordination of SVRK, MoF and IMAD with the cooperation and relevant contents of all ministries.
- By connecting contents and horizontal coordination and moving away from silo operations and thinking.





The Development Strategy of Slovenia 2030 represents the country's new overarching development framework.






People in the center

At the level of the individual, a high-quality life manifests itself as:

- 1. in good opportunities for work, education and creativity,
- 2. decent, safe and active life,
- 3. healthy and clean environment
- 4. and involvement in democratic decision-making and co-management of society.





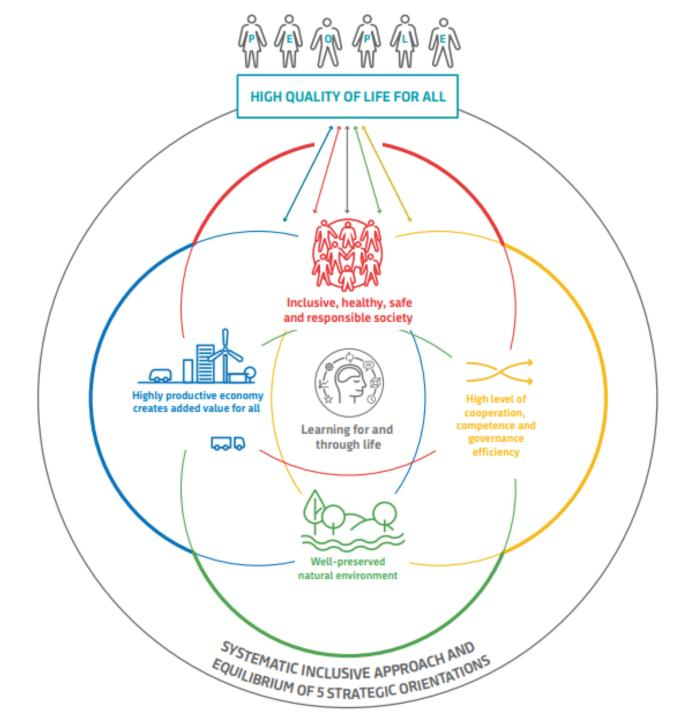
People in the center

At the level of the individual, a high-quality life manifests itself as:

- 1. in good opportunities for work, education and creativity,
- 2. decent, safe and active life,
- 3. healthy and clean environment
- 4. and involvement in democratic decision-making and co-management of society.



directions Strategic





Key performance indicators

Indicator	Source	Baseline value	Target value for 2030	EU average	Other comparison	
Healthy Life Years	Eurostat	M: 60.8 years 77,3 % of life expectancy (2019)	M: 64.5 let 80 % of forecast life expectancy	M: 64.2 let (81.8 % of life expectancy) (2019)		
		Ž: 61.2 let 72.4 % of life expectancy (2019)	Ž: 64.5 let 75 % of forecast life expectancy	Ž: 65.1 let 77.5 % of life expectancy (2019)		
PISA – Mean score in Mathematics, Reading and Science	PISA	- Science 4th place - Reading 9th place - Mathematics 5th place between EU countries (2018)	Maintain ranking in the top quartile of EU countries.		- Science 13th place - Reading 21th place - Mathematics 14th place between OECD counties (2018)	
People at Risk of Social Exclusion	Eurostat	14.3 % (2020)	< 16* %	21.9 % (2020)		
GDP per Capita in PPP	Eurostat	90 Index, EU-27=100 (2021)	EU average in 2030	100 Index, EU-27=100 (2021)		
Employment rate (age 20-64)	Eurostat	75.6 % (2020)	> 75 %	72.6 % (2020)	2030	
Emission productivity, GDP/greenhouse gas emissions	Eurostat	3.4 PPP/kg CO ₂ equivalent (2019)	EU average in 2030	3.7 PPP/kg CO₂ equivalent (2019)	SLOW	







Highly producti economy that creates added value for all





Well-preserved natural environment



High level of cooperation, competence and governance efficiency

GOALS	HEALTHY AND ACTIVE LIFE	KNOWLEDGE AND SKILLS FOR A HIGH QUALITY OF LIFE FOR ALL	DECENT LIFE FOR ALL	CULTURE AND LANGUAGE AS MAIN FACTORS OF NATIONAL IDENTITY	ECONOMIC STABILITY	COMPETITIVE AND SOCIALLY RESPONSIBLE ENTREPRENEURIA AND RESEARCH SE	LABOUR MARKET AND HIGH-QUALITY JOBS	LOW-CARBON CIRCULAR ECONOMY	SUSTAINABLE NATURAL RESOURCE MANAGEMENT	TRUSTWORTHY LEGAL SYSTEM	SAFE AND GLOBALLY RESPONSIBLE SLOVENIA	EFFECTIVE GOVERNANCE AND HIGH QUALITY PUBLIC SERVICE
CATORS	Healthy Life Years	Adult Participation in Learning 25-64 years	People at Risk of Social Exclusion	Visits to Cultural Events	GDP per Capita in Purchasing Power Parities	Labour Productivity	Employment Rate (age 20 to 64)	Material Productivity	Utilised Agricultural Area	Rule of Law Index	Share of Population That Reported Occurrences of Crime, Violation or Vandalism in Their Area	Trust in Public Institutions
PERFORMANCE INDICATORS	Gender Equality Index	Population aged 25-64 with Tertiary Educational Attainment	S80/S20 Income Quintile Share Ratio	Share of Cultural Events Performed Abroad in Total Number of Cultural Events	General Government Gross Debt	European Innovation Index	In Work at-Risk- of-Poverty Rate (age 18 and over)	Share of Renewable Energy in Gross Final Energy Consumption	Biochemical Oxygen Demand in Rivers	Time Needed to Resolve Civil and Commercial Court Cases	Global Peace Index	Executive Capacity
PERFOR		PISA - Mean Score in Mathematics, Reading and Science	Personal Experience of Discrimination	Open Source Language Resource and Tools in Nationa Repository	s al	The Digital Econom and Society Index - DESI		GDP per Total Greenhouse Gas Emissions	Ecological Footprint			
STRATEGIC			•	••								
SUSTAINABLE DEVELOPMENT GOALS	3 minutes	4 ===. MÍ	1 === 10 ==== n 	enter Miller Affi Transport Affin	8 mineralis	9 manufactures	8 STATE OF THE PARTY OF THE PAR	12 minutes 12 minutes 13 minutes 13 minutes 15 minutes 17 minutes 18 minutes 19 minutes 10 min	2 mm 6 minutes. 13 mm 4 minutes. 15 mm 4 minutes. 15 mm 4 minutes.	16 ************************************	16 and 17 amounts with the same of the sam	16 mar*

Sustainable Development Report 2022

Status of the goals in 2022













































↓ Decreasing

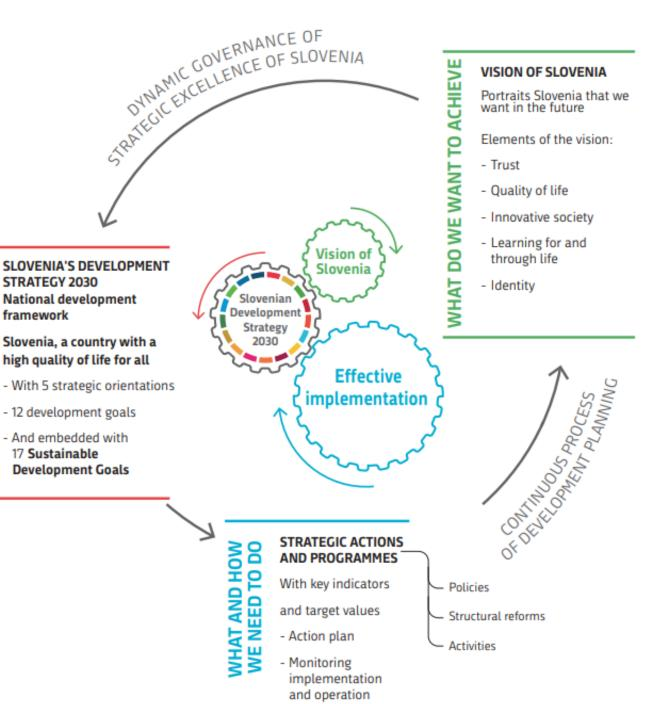
→ Stagnating

Moderately improving

n track or maintaining SDG achievement

Information unavailable





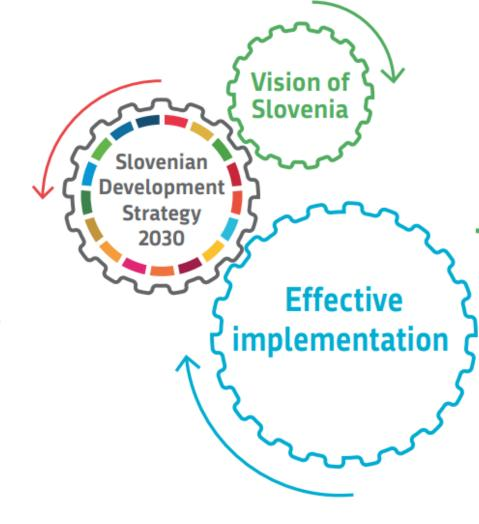
OUR PLAN

SLOVENIA'S DEVELOPMENT STRATEGY 2030 National development

National development framework

Slovenia, a country with a high quality of life for all

- With 5 strategic orientations
- 12 development goals
- And embedded with17 SustainableDevelopment Goals



Development

Strategy 2030 A CONTRACTOR OF SAMING **Effective** implementation STRATEGIC ACTIONS WHAT AND HOV WE NEED TO DO **AND PROGRAMMES** With key indicators **Policies** and target values Structural reforms - Action plan Activities - Monitoring implementation and operation



