Contraction and an and a second states

Digital Budget and Accounting System

Demonstration Case

Project Enrollment ~ Budget Account Settlement

Digital Budget & Accounting System

Project Enrollment - Sub-Activity Search

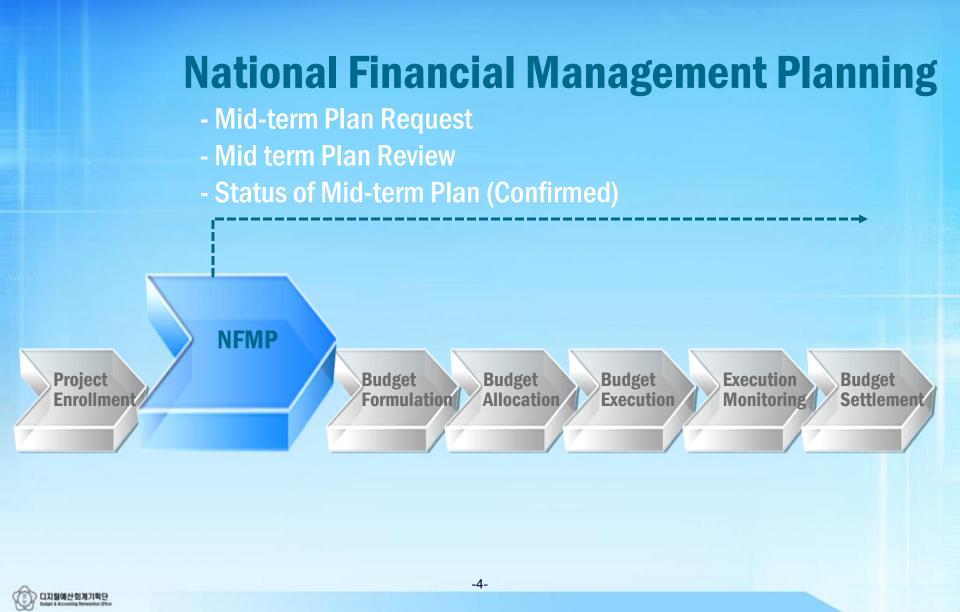




Project Enrollment

I. Project Enrollment

						C	
	0006092 Ministry of Lands, Tra			2	Field	120 Transportation 8	
	24 Shipping & Harbor		0 Major Harbor & General		Activity	5151 General Harbor	Construction
	onfirmed	Classification Form	nulation	_			
ub-Activity Name Yu-	Su Harbor(New)			S	ub-Activity Code	304	
Biz Introduction	Optional Info	stment Plan Fisca	I Biz Info Link	n of Outside	e Attached F	File Manager Info	
Project English Name	Construction of new Yu-Su Hart	bor					
Accounting Code	17 Transportation Fa	cilities Special	Accounts	9	Harbor Account		
Project Info Open							
	Developing for general cargo h	narbor around Yu-Su regi	ion,				4
Project Object							
	Many Years(Limited)	Biz Per	iod 1991 ~ 2013	Total Proje	ect cost (million)	131,123	
		Biz Per Biz Per			ect cost (million) al Annual cost	131,123 0	13
Project Duration Type		Biz Per n, Inside Ga-Ho 840m, Si	iod ~in-Buk Breakwater & Inside Break	Tota	al Annual cost	0	pition
Project Duration Type Multi-year Expenses	New Harbor: Inside Wall 400m Construction 24.5 acre, Improv	Biz Per n, Inside Ga-Ho 840m, Si	iod ~in-Buk Breakwater & Inside Break	Tota kwater Lake	al Annual cost	0	
Project Duration Type Multi-year Expenses	New Harbor: Inside Wall 400m Construction 24.5 acre, Improv Direct Performance	Biz Per n, Inside Ga-Ho 840m, Si vement of weak foundat	iod ~	Tota kwater Lake	al Annual cost	0 water 232m, Land of Exhib	
Project Duration Type Multi-year Expenses Project Scale	New Harbor: Inside Wall 400m Construction 24.5 acre, Improv Direct Performance Financing	Biz Per n, Inside Ga-Ho 840m, Si vement of weak foundat	iod ~ in-Buk Breakwater & Inside Break ion Investment	Tota kwater Lake	al Annual cost	0 water 232m, Land of Exhib Contribution	
Project Duration Type Multi-year Expenses Project Scale Support Type	New Harbor: Inside Wall 400m Construction 24.5 acre, Improv Direct Performance Financing	Biz Per n, Inside Ga-Ho 840m, Si vement of weak foundat	iod ~ in-Buk Breakwater & Inside Break ion Investment	Tota kwater Lake	al Annual cost	0 water 232m, Land of Exhib Contribution	
Project Duration Type Multi-year Expenses Project Scale	New Harbor: Inside Wall 400m Construction 24.5 acre, Improv Direct Performance Financing etc	Biz Per n, Inside Ga-Ho 840m, Si vement of weak foundat	iod ~ in-Buk Breakwater & Inside Break ion Investment	Tota kwater Lake	al Annual cost	0 water 232m, Land of Exhib Contribution	
Project Duration Type Multi-year Expenses Project Scale Support Type	New Harbor: Inside Wall 400m Construction 24.5 acre, Improv Direct Performance Financing etc Direct Carrying out	Biz Per n, Inside Ga-Ho 840m, Si vement of weak foundat	iod ~ in-Buk Breakwater & Inside Breat ion Investment Local Gov. Subsidies	Tota kwater Lake	al Annual cost	0 water 232m, Land of Exhib Contribution	
Project Duration Type Multi-year Expenses Project Scale Support Type	New Harbor: Inside Wall 400m Construction 24.5 acre, Improv Direct Performance Financing etc	Biz Per n, Inside Ga-Ho 840m, Si vement of weak foundat	iod ~ in-Buk Breakwater & Inside Breat ion Investment Local Gov. Subsidies	Tota kwater Lake	al Annual cost	0 water 232m, Land of Exhib Contribution	
Project Duration Type Multi-year Expenses Project Scale Support Type Support Type Project Execution	New Harbor: Inside Wall 400m Construction 24.5 acre, Improv Direct Performance Financing etc Direct Carrying out Government(Ministry of Lands	Biz Per n, Inside Ga-Ho 840m, Si vement of weak foundat	iod ~ in-Buk Breakwater & Inside Breat ion Investment Local Gov. Subsidies	Tota kwater Lake	al Annual cost	0 water 232m, Land of Exhib Contribution	
Project Duration Type Multi-year Expenses Project Scale Support Type Support Type Project Execution Responsibility	New Harbor: Inside Wall 400m Construction 24.5 acre, Improv Direct Performance Financing etc Direct Carrying out Government(Ministry of Lands Other Projects	Biz Per n, Inside Ga-Ho 840m, Si vement of weak foundat	iod ~ in-Buk Breakwater & Inside Breat ion Investment Local Gov. Subsidies	Tota kwater Lake	al Annual cost 867m, East Breakv	0 water 232m, Land of Exhib Contribution	



1) Mid-term Plan Request

Mid-term Project Plan(Draft) Request				Search 🔳 Print	Excel	Help
Fiscal Year 2010 Budge	et/ Funds Budget		× Acco	unts [17] Transpo	ortation Facilities	*
Search Option Budget(1 st) 1 st Request Val	luation, Valuation Ra	te	Processing St	tatus Ministry Reg	luest	
Total Projects(50) Request(1) Submit & Adjusting(49))					
(Unit: 1,000,000 won)						
Clossification	2009	2010 Budget	2011	2012	2013	

- 1		+ Classification	2009	2010 Budget	2011	2012	2013	
			Final(modified)(A)	Adjustment(B)	Adjustment(C)	Adjustment(D)	Adjustment(E)	
	1	E The Total	1,555,173	1,853,844	1,990,465	2,235,674	2,336,089	
	2	[17] Transportation Facilities Special Accounts	1,555,173	1,853,844	1,990,465	2,235,674	2,336,089	
	3	[9] Harbor Account	1,555,173	1,853,844	1,990,465	2,235,674	2,336,089	
	4	[120] Transportation & Distribution	1,555,173	1,853,844	1,990,465	2,235,674	2,336,089	
	5	[124] Shipping & Harbor	1,555,173	1,853,844	1,990,465	2,235,674	2,336,089	
	6	+ [5000] New Harbor Development	932,480	997,450	1,035,855	1,155,000	1,188,645	
	37	[5100] Major & General Harbor Construction	620,023	833,394	926,110	1,051,674	1,142,444	
	38	+ [5150] Major Harbor Construction	188,045	199,000	207,250	273,214	291,696	
	50	[5151] General Harbor Construction	219,397	264,694	277,860	304,460	348,748	
	51	- [301] General Harbor(Local Government)	3,000	5,889	0	0	0	
	52	- [302] General Harbor	130,661	150,000	163,946	139,054	150,000	
	53	- [303] Gwang-Yang(Yu-Chun) Harbor	21.039	40.000	26,000	25,000	33,000	,
	54	- [304] Yu-Su Harbor(New)	20,950	11,694	14,914	16,406	18,046	
1	55	- [305] Ulng(Sa-Dong) Harbor	3,030	6,606	31,405	81,600	87,998	
	56	- [306] Hong-Do Harbor	3,761	5,000	6,000	20,000	26,702	
	57	- [307] Ma-San Harbor Entrance Road	12,310	15,015	16,777	7,000	11,000	
	58	- [308] Dredge of Ma-San Harbor Entrance Road	23,146	25,490	8,818	0	0	
	59	 [309] Construction of Su-Gui-Po Cruise Harbor 	1,500	5,000	10,000	15,400	22,002	
	60	+ [5152] Maintenance of Harbor Facilities(T.S)	185,681	190,000	210,000	210,000	220,000	
	63	+ [5153] Harbor Redevelopment	26,900	173,000	201,000	214,000	227,000	
	66	+ [5154] Development of Marina Harbor	0	6,700	30,000	50,000	55,000	
	68 •		2.670	23.000	28.500	29.000	5.000	-
- L	•							

2) Mid-term Plan Review

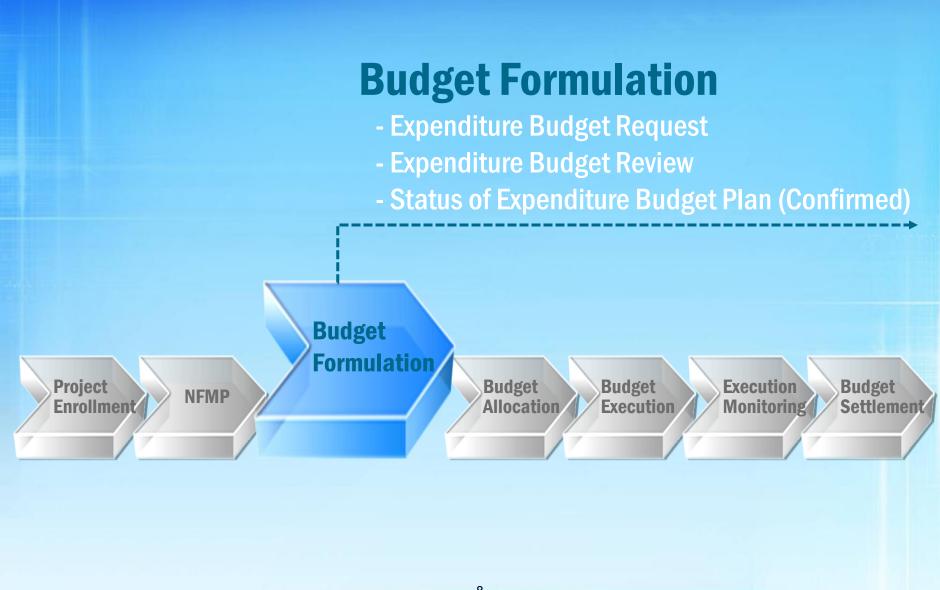
I M	id-term Exp	enditure Review Detail [Ministry]								Search 🚇 Pr	int Excel He	lp Close
	Fiscal Year	2010	Review	v Sta	ge	Review		Review	v Status	Input the R	leview	
	Ministry	[24] Ministry of Lands, Transpo	A	ccour	nts [1	L7] Transportatio	on Facilities 🐱		Account	[9] Harbor Ac	count 💌	
Au	to-Calculating	O Auto O Manual	Expen			NI .	~	Expense W		All	~	
	or not	о о										
S	earch Option	Budget(1 st) □1 st □ Req ☑ Dr	raft Rev	ew	Valuat	tion & Valuation	Rate	Vs Draft	Valuation	O Vs Review	Valuation	
(Unit: 1	,000,000 won)		-									
	Sel	ect All Clear All Budget(1st) Copy	Final(M	odified	I) Copy	Request Copy	Add Project	Add Adj finances	Del Project	Del Cancel	Apply Review-rate	Save
						2009	2010 Budget Dra	ft 2011	:	2012	2013	-
	+	Classification	Se		roject Info	Final (Modified)(A)	Draft(B)	Draft(C)	D	raft(D)	Draft(E)	
1	- The Total					1,782,901	1,230,90	02 1,255,01	5	1,398,867	1,596,824	
2	±[4100] Resea	arch & Development of Lands & Marine				10,700	11,08	85 13,19	1	14,643	14,643	
8	+ [5000] New H	larbor Development				965,672	630,43	31 641,14	8	724,662	860,167	
41	🖃 [5100] Major	& General Harbor Construction				620,023	436,00	09 446,443	3	491,088	540,195	
42		lajor Harbor Construction				188,045	131,8	50 134,09:	2	147,501	162,250	
54	🖃 [5151] G	eneral Harbor Construction				219,397	158,8	59 164,58	1	181,039	199,144	
55	- [301]	General Harbor(Local Government)			Θ,	3,000	3,00	00 3,051	1	3,356	3,692	
56	- [302]	General Harbor	1		Θ,	130,661	91,46	63 93,01	в	102,320	112,552	
57	- <u>[303]</u>	Gwang-Yang(Yu-Chun) Harbor			Θ	21.039	20.00	20.34	1	22,374	24,611	
58		Yu-Su Harbor(New)			Θ,	20,950	11,69			16,406	18,046	
59	- [305]	Ung(Sa-Dong) Harbor			च	3,030	3,00	3,05	r	3,356	3,692	
60	· · ·	Hong-Do Harbor			Θ,	3,761	3,00			3,356	3,692	
61		Ma-San Harbor Entrance Road			۹,	12,310	9,00			10,068	11,075	
62		Dredge of Ma-San Harbor Entrance Road			Θ,	23,146	16,20			18,125	19,938	
63		Construction of Su-Gui-Po Cruise Harbor			Θ,	1,500	1,50			1,678	1,846	
64	- •	Alaintenance of Harbor Facilities(T.S)		_		185,681	118,40			132,454	145,699	
65		Maintenance of Harbor Facilities(None Total So			۹,	17,460	14,40			16,109	17,720	
66		Maintenance of Harbor Facilities(Total Sum)			۹,	168,221	104,00			116,345	127,979	
67		larbor Redevelopment		_	_	26,900	26,90			30,094	33,102	
68		Pusan Northern Harbor Redevelopment			9,	25,000	25,00			27,968	30,764	
69		Other Harbor Redevelopment			۹,	1,900	1,90			2,126	2,338	
70	7 -	Development of Marina Harbor		_	-	0		-		0	0	
71		Marina Harbor Development			۹,	0		-	D	0	0	
72		Development & Harbor Private Financing				74,670	49,80			55,711	61,282	
73		supporting of Container Dock Development	Deel	_	-	70,000	46,00			51,460	56,606	
74	- [301]	Supporting of Public Cooperation of Container	DOCK		9,	70,000	46,00	00 46,78	21	51,460	56,606	

II. National Financial Management Planning

Status of Mid-term Plan(Confirmed)



Digital Budget & Accounting System



Sub-Activity Search

🔋 En	nrollment of Expenditure Request				Search	Report E	xcel 🖳 Pr	int H	Help
	Fiscal Year 2010			Request	or not Request	*			
							Request Car	ncel D	etail
			Request	Budget Amount(A) Vs Previous Year	Request Amount(B)	Variation	Variation	Project	
	+ Classification	Select	Or not	Korean won	Korean won	(C = B - A)	Rate (C/A)	Info	
1	- The Total			883,233,000	680,650,000	▲202,583,000	▲22.9		1
2	+ [11] General Accounts			126,522,000	83,890,000	▲ 42,632,000	▲33.7		
7	[17] Transportation Facilities Special Accounts			667,052,000	515,266,000	▲ 151,786,000	▲22.8		
8	[9] Harbor Account			667,052,000	515,266,000	▲151,786,000	▲22.8		
9	+ [5000] New Harbor Development			416,992,000	279,849,000	▲ 137,143,000	▲32.9		
25	[5100] Major & General Harbor Construction			250,060,000	235,417,000	▲14,643,000	▲5.9		
26	+ [5150] Major Harbor Construction			33,693,000	47,742,000	14,049,000	41.7		
32	[5151] General Harbor Construction			216,367,000	183,675,000	▲32,692,000	▲15.1		
- 33	 [301] General Harbor(Local Government) 			3,000,000	5,889,000	2,889,000	96.3	Θ,	
34	 [302] General Harbor 			130,661,000	110,560,000	▲20,101,000	▲15.4	Θ,	
35	 [303] Gwang-Yang(Yu-Chun) Harbor 			21.039.000	24,457,000	3,418,000	16.2	Q	I. I
36	 [304] Yu-Su Harbor(New) 			20,950,000	11,694,000	▲9,256,000	▲44.2	Q	
37	 [306] Hong-Do Harbor 			3,761,000	6,520,000	2,759,000	73.4	Q	
- 38	 [307] Ma-San Harbor Entrance Road 			12,310,000	13,430,000	1,120,000	9.1	0,	
- 39	 [308] Dredge of Ma-San Harbor Entrance Road 			23,146,000	6,125,000	▲17,021,000	▲73.5	Θ,	
40	 [309] Construction of Su-Gui-Po Cruise Harbor 			1,500,000	5,000,000	3,500,000	233.3	Q,	
41	[5154] Development of Marina Harbor			0	4,000,000	4,000,000	순증		
42	 [301] Marina Harbor 			0	4,000,000	4,000,000	순증	•	
43	□ [39] Special Accounts for the Balanced National Development			43,581,000	58,982,000	15,401,000	35.3		
44	□ [3] Jeju Special Self Governing Province			43,581,000	58,982,000	15,401,000	35.3		-
•				10 501 000	50,000,000	45,404,000	05.0		

디지털에산회계기획단 Instant & Accounting Restoration (Pro-

Expenditure Budget Review

III. Budget formulation

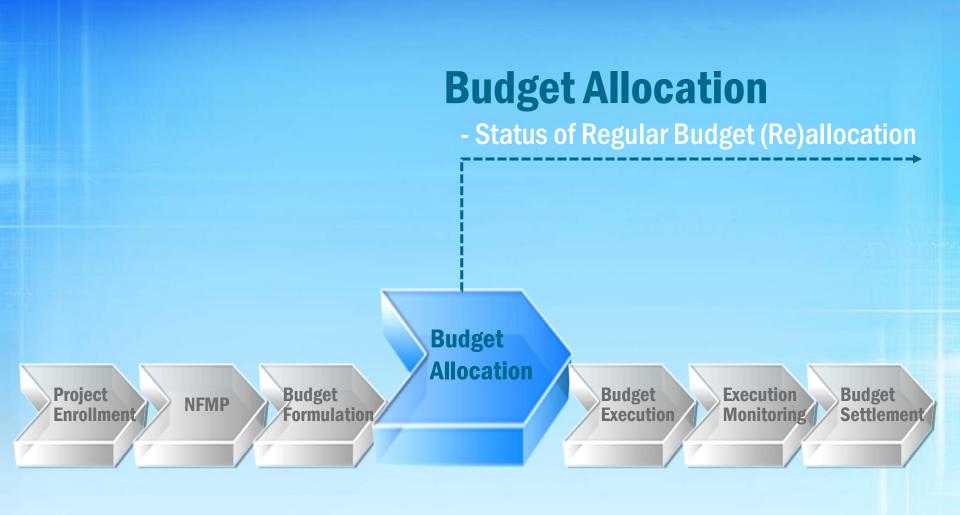
01(0 24/17/9 Ministry of Lands, Transportation & Marine Affair/	/ Trans	1 Deliberat	ion Closed	Last Bud Classificat		~	
:: 1	,000 won)						Total Project	
	Delih	eration	Last Year	Request	Adjustment			
	+ Classification	Target	Budget(Plan)	Amount	Draft Ad	ljusting Amount	Adjustment	
	- The Total		1,712,674,320	1,249,845,748	0	1,493,112,000	1,493,112,000	
	[120] Transportation & Distribution		1,712,674,320	1,249,845,748	0	1,493,112,000	1,493,112,000	
	[124] Shipping & Harbor		1,701,974,320	1,236,145,748	0	1,479,412,000	1,479,412,000	
	+ [5000] New Harbor Development		897,553,000	604,688,000	0	973,314,000	973,314,000	
	[5100] Major & General Harbor Construction		620,023,000	476,984,000	0	381,960,000	381,960,000	
	+ [5150] Major Harbor Construction		188,045,000	150,859,000	0	114,172,000	114,172,000	
	[5151] General Harbor Construction		219,397,000	187,252,000	0	163,472,000	163,472,000	
	- [301] General Harbor(Local Government)		3,000,000	5,889,000	0	5,889,000	5,889,000	
	– [302] General Harbor		130,661,000	110,560,000	0	91,277,000	91,277,000	
	- [303] Gwang-Yang(Yu-Chun) Harbor		21,039,000	24,457,000	0	24,457,000	24,457,000	
	[304] Yu-Su Harbor(New)		20,950,000	11,694,000		11,694,000	11,694,000	
	– [305] Ung(Sa-Dong) Harbor		3,030,000	3,577,000	0	0	0	
	- [306] Hong-Do Harbor		3,761,000	6,520,000	0	5,600,000	5,600,000	
	– [307] Ma-San Harbor Entrance Road		12,310,000	13,430,000	0	13,430,000	13,430,000	
	- [308] Dredge of Ma-San Harbor Entrance Road		23,146,000	6,125,000	0	6,125,000	6,125,000	
	- [309] Construction of Su-Gui-Po Cruise Harbor		1,500,000	5,000,000	0	5,000,000	5,000,000	
	[5152] Maintenance of Harbor Facilities(T.S)		185,681,000	116,773,000	0	86,216,000	86,216,000	
	- [300] Maintenance of Harbor Facilities(None Total	Suntí	17,460,000	15,380,000	0	14,380,000	14,380,000	
	– [460] Maintenance of Harbor Facilities(Total Sum)		168,221,000	101,393,000	0	71,836,000	71,836,000	
	[5153] Harbor Redevelopment		26,900,000	18,100,000	0	18,100,000	18,100,000	
	- [300] Pusan Northern Harbor Redevelopment		25,000,000	16,600,000	0	16,600,000	16,600,000	
	- [301] Other Harbor Redevelopment	V	1,900,000	1,500,000	0	1,500,000	1,500,000	
	[5154] Development of Marina Harbor		0	4,000,000	0	0	0	

Status of Expenditure Budget Plan(Confirmed)

Fiscal Ye	ar 2010 🗸	Min	istry Ministry of Lands	s, Transportation & M	Aarine Affair			
Budget Approv State	al Confirmed	Budget / Fu	unds All	~	Acc	ccount 17 Transportation Facil		ies
Accou	nt 9 Harbor Account 🔂							
Detail condition	n 主	F	Field		👌 Cate	gory		
Progra	m 5100 Major & General Harbor	Act	ivity 5151 General H	-		tivity		
Divisio		Sub-Divi	sion					
				_	_		~	
Unit) 1,000	⊻ , 1\$		Excel Lis	st Type [[Code]Na	me USD	Adjustment b	oy Last 🚫 Requ	iest b
Unit) 1,000	⊻ , 1\$		Excel Lis	st Type [[Code]Nai 2010 E		Adjustment b		iest b
Unit) 1,000	✓, 1\$ Classification							iest b
	<u></u> , ιφ		2009 Budget	2010 E	Budget	Adjustment Vs Pr	revious Year	lest b
	<u></u> , ιφ		2009 Budget Budget (Plan) (A)	2010 E Request (B)	Budget Adjustment (C)	Adjustment Vs Pr +/- Korean won 42,521,000	revious Year % Korean won 19.4	
+ 1 The Total	Classification		2009 Budget Budget (Plan) (A) Korean won	2010 E Request (B) Korean won	Budget Adjustment (C) Korean won 261,918,000 261,918,000	Adjustment Vs Pr +/- Korean won 42,521,000 42,521,000	Korean won 19.4 19.4	0
+ 1 The Total 2 The Net Tot	Classification		2009 Budget Budget (Plan) (A) Korean won 219,397,000 219,397,000	2010 E Request (B) Korean won 187, 252, 000 187, 252, 000	Korean won 261,918,000 261,918,000 261,918,000 261,918,000	Adjustment Vs Pr +/- Korean won 42,521,000 42,521,000 42,521,000	Korean won 19.4 19.4 19.4	0 0 0
+ 1 The Total 2 The Net Total 3 The Total E	Classification		2009 Budget Budget (Plan) (A) Korean won 219,397,000 219,397,000 219,397,000	2010 E Request (B) Korean won 187,252,000 187,252,000 187,252,000 187,252,000	Korean won 261,918,000 261,918,000 261,918,000 261,918,000 261,918,000 261,918,000	Adjustment Vs Pr +/- Korean won 42,521,000 42,521,000 42,521,000 42,521,000	Korean won 19.4 19.4 19.4 19.4 19.4	0 0 0
+ 1 The Total 2 The Net Total 3 The Total E 4 [5100] N 5 [510]	classification al		2009 Budget Budget (Plan) (A) Korean won 219,397,000 219,397,000 219,397,000 219,397,000	2010 E Request (B) Korean won 187, 252, 000 187, 252, 000 187, 252, 000 187, 252, 000 187, 252, 000	Korean won 261,918,000 261,918,000 261,918,000 261,918,000 261,918,000 261,918,000 261,918,000 261,918,000 261,918,000	Adjustment Vs Pr +/- Korean won 42,521,000 42,521,000 42,521,000 42,521,000 42,521,000	Korean won 19.4 19.4 19.4 19.4 19.4 19.4 19.4 19.4 19.4 19.4 19.4 19.4	0 0 0 0
+ 1 The Total 2 The Net Total 3 The Total E 4 - [5100] M 5 - [512] 6 -	Classification al xpenditure lajor & General Harbor Construction		2009 Budget Budget (Plan) (A) Korean won 219,397,000 219,397,000 219,397,000 219,397,000 3,000,000	2010 E Request (B) Korean won 187, 252, 000 187, 252, 000 187, 252, 000 187, 252, 000 187, 252, 000 5, 889, 000	Korean won 261,918,000 261,918,000 261,918,000 261,918,000 261,918,000 261,918,000 261,918,000 261,918,000 261,918,000 261,918,000 261,918,000 261,918,000 261,918,000	Adjustment Vs Pr +/- Korean won 42,521,000 42,521,000 42,521,000 42,521,000 42,521,000 2,889,000	Korean won 19.4 19.4 19.4 19.4 19.4 19.4 19.4 19.4 9 19.4 9 19.4 9 19.4 9 19.4 9 19.4 9 19.4	
+ 1 The Total 2 The Net Total 3 The Total E 4 - [5100] N 5 - [512]	Classification al xpenditure lajor & General Harbor Construction 51] General Harbor Construction		2009 Budget Budget (Plan) (A) Korean won 219,397,000 219,397,000 219,397,000 219,397,000	2010 E Request (B) Korean won 187, 252, 000 187, 252, 000 187, 252, 000 187, 252, 000 187, 252, 000	Korean won 261,918,000 261,918,000 261,918,000 261,918,000 261,918,000 261,918,000 261,918,000 261,918,000 261,918,000	Adjustment Vs Pr +/- Korean won 42,521,000 42,521,000 42,521,000 42,521,000 42,521,000	Korean won 19.4	0 0 0 0 0 0 0



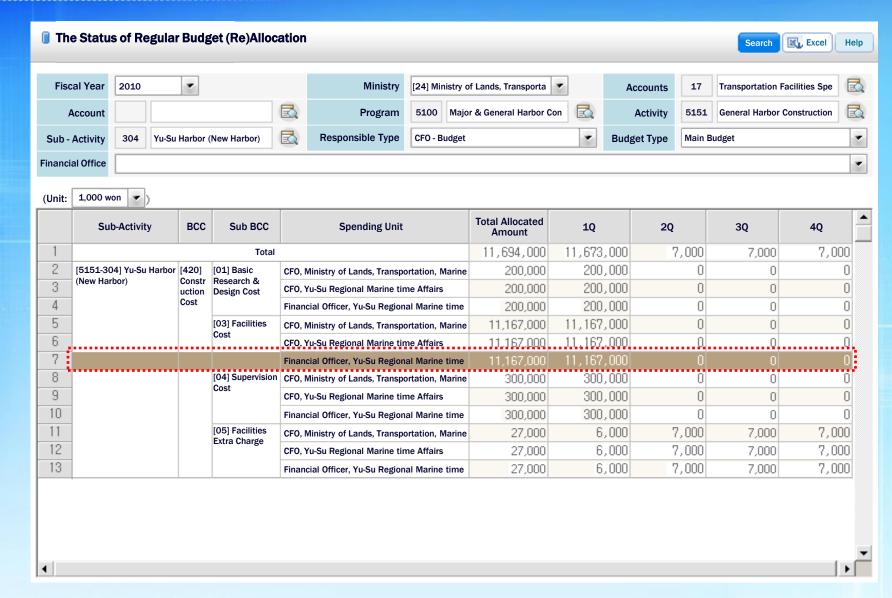
Digital Budget & Accounting System



..............................



Status of Regular Re-allocation





Digital Budget & Accounting System

Budget Execution

- Contract Request, Confirm
- Expenditure Confirmaion
- Inspection
- Bill Demand
- Expenditure Request, Confirm
- Fund Transfer

Project Enrollment

NFMP Budget Formulation

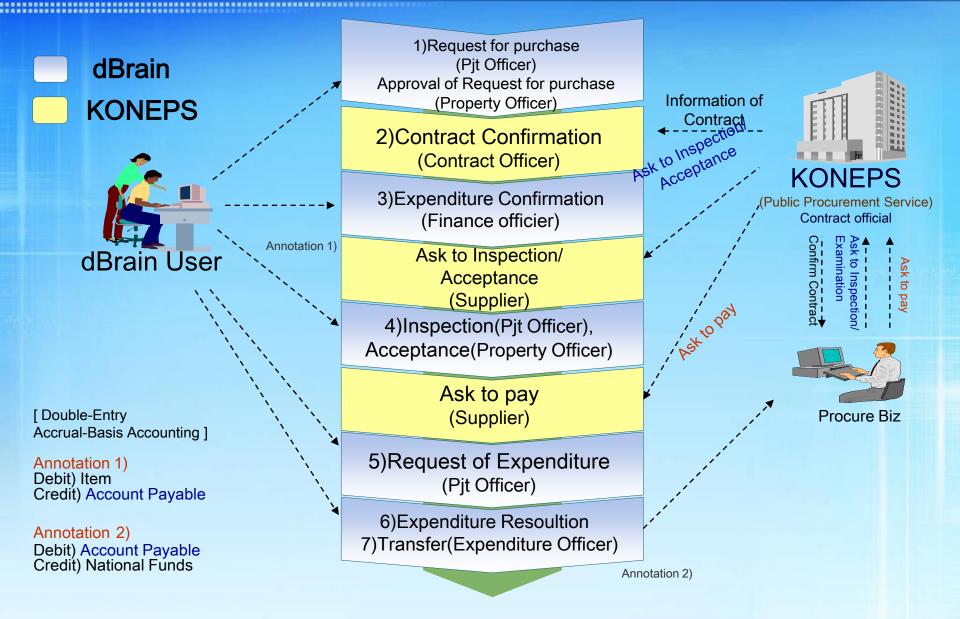
Budget Allocation

Budget

Execution Monitoring Budget Settlement



Contract(KONEPS) Work-Flow





1) Goods Contract Request (Inventory Acquisition)

	Facilities Constru	uction Contract Re	quest						E Reg	Print Clos
6				L						· · · · · · · · · · · · · · · · · · ·
\dot{U}	Request No.	MP201006220)2434556	Object name	Yu-Su Harb	r east-seawall C	onstructio			
	Request Date	2010-06-22		Biz Classification	National Pro	perty 🖂		Progress Status	<u>요청-승인</u>	
(Contracting Type	G2B	~	Procurement Type	Central	~		Contract type	General	~
	Team Type	Long Term	*	First Year Contract No.						0
	Lease Type	new	~	Construction Mgt No.				Request Cost	8,66	6,168,000
Þ	CONSTRUCTION CONTR	ACT INTEGRATION	MANAGE NUMBE	R						
	CONSTRUCTION CONTRACT IN	ITEGRATION MANAGE NO	CONSTRUCTION_	CONTRACT_INTEGRATION_MANA	GE_NAME	ONSTRUCTION_SCHED	ULE AMOUN	T Manager Name	WRITING DATE	-
F	Request Department		-	s Yu-Su Regional Marine t						
	Goods Officer			ransportation Facilities Speci						~
Re	esponsible Contract Officer	08-302494Mini	stry of Lands/Tra	ansportation Facilities Specia	al/Transportation	& Marine Affair/Yu	I-Su Regior	al Marine time Affairs	Inspector	~
	Financial officer	08-122524 Mir	nistry of Lands/T	ransportation Facilities Spec	ial/Transportatio	n & Marine Affair/	/u-Su Regio	onal Marine time Affair	s Financial Officer	
	Inspection Department	80-006178Min	istry of Lands	Yu-Su Regional Marine ti	me Affairs		2	Inspection Officer		
Re	sponsible Pjt Officer	Lee Byoung Ho	ng	Tel	061-650-6	159		E-mail	bhong10@mlt	m.go.kr
	Remark									
	Attached File								a Att .!	R⊳Del
	Program	2010 12	20 Transportat	ion & Distribution/124 S	hipping & Har	or/5100 Maior a	& General	Harbor Construction	 n∕5151 General Ha	rbor
シ	Budget Classification Code		onstruction Cost,			Detail			,	
Þ	Goods Details									
							HANDICR	AFT 🔽 Add	Del Des	Plan
Ð	Type	Construct Yu-Su Harbor ea	ion Name	Quantity	Price				Classification	



2) Entry of Contract Form

Entry of Contract	Form				[Print] close
	1000071000	Document No.		Document No.	100080104
Contract Mgt No.	Yu-Su Harbor east-seawall	Document No.		Progress Status	계약변경
Contract Name	Construction			Ũ	1048100771
Main Vendor	Gannoa		Adding Cust	Real Identification Name No.	0.00 %
Contract Amount	8,666,168,000	Surtax Rate	0.00% ④ 포함 ○ 별도	Contract Guarantee Amount Rate	0.00 %
Supply Amount	2010-06-29	Surtax Contract Starting Date		contract duarantee	
Contract Date Expired Date	2010 00 23	Term Type		First Year Contract No.	07000516
Contracting Type	G2B	Contract Type		Total Amount	41,151,168,000
Adjustion way of Price Fluctuation		Deposit Payoff		of Manufacturing Accounting Construction Mgt No.	
Compensation of deferment Rate	0, 10	Reservation Rate	0,00	Construction Type	new
compensation of determent nate		Reservation Rate		Construction Contract Type	
				Request No.	MP2010062202434556
CONSTRUCTION CONTRAC	T INTEGRATION MANAGE NUMBER				
CONSTRUCTION CONTRACT INTEG	1	ACT_INTEGRATION_MANAGE	NAME CONSTRUCTION_SCHEDULE_AM	10UNT Manager Name	WRITING DATE
				i	
Remark					
	[
Main Sentence 1					
		11-11-12 12 11 11 - 12 11 11 - 12 11 11 - 12 11 11 - 12 11 11 - 12 11 11 - 12 11 11 - 12 11 11 - 12 11 11 - 12			
Main Sentence 2					
]
Attached File					☐Att ≓ @Del 〕
Contract Officer Name	Lee Jung Lae	Self Inspection & Examination	🥌 Yes 🌾 No	Self Collection of Bills	C Yes 🙃 No
Foreign Currency Amount	0,00	Currency Unit	~	Exchange Rate	0.00
Request Department	80-006178 Ministry of Lands Yu-Su	Regional Marine time Aff	fairs		
Contract Officer	08-302494 Ministry of Lands/Trans	portation Facilities Specia	al/Transportation & Marine Affair/Yu-Su	Regional Marine time Affairs	nspector 📃 🖂
Item/Property Officer	08-191520 Ministry of Lands/Trans	portation Facilities Specia	al/Transportation_& Marine Affair/Yu-Su	Regional Marine time Affairs	Property Manager
Finance officier	08-122524 Ministry of Lands/Trans	portation_Facilities Specia	al/Transportation & Marine Affair/Yu-Su	Regional Marine time Affairs	General Affairs
Inspection Department	80-006178 Ministry of Lands Yu-Su	Regional Marine time Af	fairs		
Program	2010 120 Transportation &	Distribution/124_Shippin	g & Harbor/5100 Major & General Harb	or Construction/5151 General	Harbor/304 Yu-Su Harb
Goods Details					
			*Total Cont	ract_Amount8,666,168,0	DOO Detail Budget Detail
1			1 8,666,168,0	00 8,666,168,0	00 7822257

3) Expenditure Confirmation

Expense Report Expenditure Confirmation Form Save Draft 👘 👘 Occasion Action Print 📗 🗇 3 Help Close Print FY Financial Officer 2010 년 08–122524 Ministry of Lands/Transportation Facilities Special/Transportation & Marine Affair/Yu-Su **Expenditure Officer** 08–112279 Ministry of Lands/Transportation Facilities Special/Transportation & Marine Affair/Yu-Su Regional Marine time Affairs Expenditure Manager Details of Expenditure Request Program 120 Transportation & Distribution/124 Shipping & Harbor/5100 Major & General Harbor Construction/5151 General Harbor/304 Yu-Su Harbor(New) •••• YuSuHarbor east-seawall Spending Unit 02 Construction **Request Department** 80006178 Ministry of Lands Yu-Su Regional Marine time Affairs Request No. 0000678 Request Name Ministry of Lands Yu-Su Regional Marine time Affairs **Request Date** 2010-06-29 Name of Requester Lee Jung Lae Details of Expenditure Confirmation Detail Divided Expenditure **Object Name** Ministry of Lands Yu-Su Regional Marine time Affairs (4th) or not Expenditure Expenditure **Preparation Date** 2010-06-29 0000446 2010-06-29 **Confirmation Date Confirmation No.** Expenditure Supply Amount 7.878.334.546 Surtax 787 833 454 8,666,168,000 Commitment Amount **Applied Exchange** **Deduction Amount** 0 0,00 0,00 🔜 Foreign Currency Rate Settlement Dead Expenditure Type General Line Date . Remarks -Attached File Att **B**Del Available Budget Expenditure Confirmation Expenditure Confirmation Budget Classification Code Budget Allocation This Expenditure ٠ Sub BCC **Budget Type** Confirmation Amount Possibility Amount Amount Balance 8.667.000.000 -Payee Evidence Modify Verify Accounts Verify Accounts Result Inquisitio **Budget Classification Code** Sub BCC **Chart of Accounts** Budget Type Pavee Name Real Name No. (03)Facility Cost Sambu 1048100771 우리 1 (420)Construction Harbor Account General



4) Inspection

5	Inspection							Cancel	Print Close
Inspe	ection No. 1	0000710011		Object Name	Yu-Su <u>Harbor</u> ea	st-seawall Cons	truction		
	Contract 1	000071001	e.	Contract Amount	8,66	66,168,000	Progress S		Confirm
Conti	ract Date	2010-08-25		Total Amount of Already Inspected		0	Ins Request	pection Amount	733,964,000
	Delivery eadline	2010-06-29		Delivery Date			Inspection Ar		733,964,000
	servation Amount	6,066,317,580 (Restoration	0)	Depreciation Amount		0	Prepay Clearance Ar	nount	6,066,317,580
C	Deadline	2010-12-21		Inspection Request Date	2010-09-29		Compensa Deferment	Amount	513,774,810
	nsation of nent Rate	1		Reservation Rate	8,4	7	Decision /		220,189,190
	Vendor 1	048100771	Sambu				Self Coll	of Bills	No
Inspect	tion Date	2010-09-29 🛗		Inspector	Lee <u>Byu</u> ng Hong	5			
Ir	nspection Remark								n Detail
Attach	hed Files								Del
	Program	2010 120 Transporta	tion & Distributio	n/124 Shipping & Harbor/	5100 Major & Gene	ral Harbor Constru	ction/5151 Gene	ral Harbor/304 Yu-Su I	Harbor 🔜
Examina	ation Dept. 8	0-006178 Ministry of Lands	Yu-Su Regional Ma	rine time Affairs					
Deta	alls				<u>*</u> To	tạl Inspection A	mount 733	.964,000 D <u>e</u> tai	ACCESSORY COST DISTRIBUTION .
	Assets Type		ent Itemizatio	n Qu	antity	Request Amo	ount E	stablishment Amount	
1	Handicraft	Yu-Su Harbor east-seawa			1	733,	964,000	733,964,00	



4) Inspection(Journal Slip)

Jou	rnal Slip					Clos
.						
Head	er					
F	Y 2010	Ministry	077 Ministry of Lands	JE No.	R2010090772140400	001815
Account	s 21404 Trans	sportation Facilities Special/T	ransportation & Marine Affair			
Pj	t 120-124-510)0–5151–304 Transporta	ion & Distribution/ Shipping & H	larbor/Major & General Ha	rbor Construction/General Harb	oor/Yu-Su Harbor(New)
ransaction Dat	e 2010-09-2	29 Entry Date	2010-09-29	Spending Unit	08191520 Ministry of Lan	nds/Transportation Facilities Special/Tra
Budge Classificatio		uction/Facility Cost				
Co Transaction Ty	de CONSTRUCTION SEE	RVICE Starting Biz	PROCUREMENT	Point of Entry Time	Inspection - PROCUREMENT	
Title of Acc						(1)-:+))
	Journa					(Unit: \)
		Debtor			Credit	-
	Chart of /	Accounts	Amount	Cha	art of Accounts	Amount
1 14	1180403 STRUCT	TURE/Under Construct	733,964,000	21110205 NOT Y	ET PAYMENTED_AMOUNT	220, 189, 190
2			0	14180403 구성	축물/건설중인항만	513,774,810
3	Sum amo	ount	733,964,000	Sun	n amount	733,964,000
•						►
Informatio	n Article about COA(Chart of Accounts)				
Informatio		•		1		
		Debtor			Credit	
	Article	Value		Article	Va	alue
1 00	TLINE	CONSTRUCTION SERVICE_ ES	TABLISHMENT COMPLETION	OUTLINE	CONSTRUCTION SERVICE	ESTABLISHMENT COMPLETION
2 ven	dor group	central government-Gene	ral Account	vendor group	central government-Ge	eneral Account
3 ven	dor	Sambu		vendor	Sambu	

 Contract Desc.
 Yu-Su Harbor east-seawall Construction
 Contract Desc.
 Yu-Su Harbor east-seawall Construction

 Contract No.
 1000071001
 Contract No.
 10000710011

 asset increase
 Acquisition/captical outlays
 Image: Contract No.
 10000710011

۲

Close

http://www2,dbrain.go,kr/ifmsweb/srcweb/ac/km/jnb/AcKmJnbJnSlipRsIzF,jsp?AUTH=1111 🥶 인터넷



4

5

6

- 4 |

5) Expenditure Request

🗾 Expenditu	re Request					Save	Expenditure Re	quest 🕞 Report P	rint Help Close
FY	2010 년		Financial Officer	08-12	22524 Ministry_of_Lan	ds/Transpor			Marine Affair/Yu-Su
Program	Transportation &	Distribution/ Shipping &	Harbor/Major & Gener	ral Harbor C	onstruction/General Ha	arbor	Expenditur Request No		
Request Dept.	80006178	Ministry of Lands Yu-Su	Regional Marine time	Affairs			Expenditur Request Dat	e 2010-09-3	0
Expenditure Con	firmation Details								
Expenditure Confirmation No.	0000446		Expenditure Confirmation Date	e 2010	-06-29		Expen Confirmation A	diture E	3,666,168,000
Budget Clas	ssification Code	Sub BCC	Budget Type		Confirmation Amount	Amount o	f Expenditure Request.	Amount of Confirmed Exper	nditure Available Co
 Expenditure Reg 	uest Details								► Detail
Object Name	Yu-Su Harbor east	-seawall Construction(4 th) (Establishment Amou	ınt 1 st)					
Preparation Date	2010-09-30]	Expenditure Type				Amount of Invoid	e	220,189,190
Inspection Date	2010-09-29]	Delivery Date				Demand Dat		
Extended Amount		200.171.991	Surta	κ	20.017.	199	Expenditu Request Amou	re nt	220,189,190
Deduction Amount		0	Adjusted Exchange Rate			0	Amount Foreign Currend	of cy	0 🛃
Remarks									
Attached Files								Att ! 🕀 Del	
G2B Detail									
	Su	upplier Name		Real Na	ame Number	Accou	Int Number	Bill Demar	nd Amount
1 Sambu 2 Dong-Yang					1048100771		1010502699		79,268,110
2 Dong-Yang					1388108534		10001308945	01	57,249,190
Payee Information	n								
					Modify	Add	Verify Accounts	Verify Accounts Resul	Evidence
Budget Classificati	on Codo	Sub BBC	Chart of	f Account	Budget	<u>}</u>	Name of		Identification
1 (420)Co		(03)Facility Cost	Structure		General Bu	idget	Sambu	1	Name No.
2 (420)	ntrtucti	(03)Facility Cost	Structure		General Bu	dget	Dong-Yang	1	388108534
3 (420)Col 4 (420)Col		(03)Facility Cost	Structure/		General Bu General Bu	dget I	Dong-Gwang	., 4	128107995
4 (420) Ç 01	in the n	t ua racinty cost	Supcture/	Παίψυι	ucuciái ôŭ	4800 3	Samsung	· 1 1	208152780



6) Expenditure Resoultion

Expenditure F	Resolution	Form					📳 Save 🗋 📝 I	Draft Report Print	Help Close
FY	2010) 년							
Expenditure	08-11227	79 Ministry of Land	ds/Transpo	rtation Facilities Special	/Transportation & M	arine Affair/Yu	Serial No. of Expe	nditure E07192 - Bank	of Korea 🛛 🗸
🔁 Expenditure Reque	est Details								
Program	Transportat	ion & Distribution	/ Shipping	& Harbor/Major & Gene	ral Harbor Construct	ion/General Harbo	r/Yu-Su Harbor(New	V)	
Request Dept	80006	178 Ministry	of Lands Y	/u-Su Regional Marine tir	me Affairs		Request	t No. 0001029	
Inspection Date	2010-09	9–29		Delivery Date			Demand	Date	
Requester Name	Lee Jung La	ae					Request	Date 2010-09-30	
Occasion Action D	etail			Expanditure Confirmation					
Expenditure Confirmation Date	2010-06	6-29		Expenditure Confirmation No.	0000446				
Expenditure Confirmation Amount		8,666,168	8,000	Expenditure Resolution Amount	6	,066,317,580	Rest of Exper Confirmation A		599,850,420
Confirmation Amount Drafting-er	Lee Jung La	e		Permissioner	Bu Won Chan		Permissio	n Date 2010-06-29	
🔁 Expenditure Confi	rmation Det	tails							Detail
Object Name	Yu-Su Harbo	r east-seawall Cor	nstruction(4	4th) (Es <u>tabli</u> shment Amo	unt 1st)]		
Preparation Date	2010-09	-30		Resolution No.	0000682		Resolution	Date 2010-09-30	
Extended Price		200,171,	,993	Surtax	:	20,017,197	Resolution Am	ount	220,189,190
Deduction Amount			0	Payment Amount	2:	20,189,190		Type D Establishment A	mount 🛁
Applied Exchange Rate			0	Amount of Foreign Currency		0 🛃	Settlement Deac	I Line	
Remarks									
								1	
Attached Files								Att Del	
Payee Information	ı								
						Expense Limit	Modify Verify Ac	counts Verify Accounts Result	Evidence
Budget Classification		Sub BBC		Chart of Account	Budget Type			Real Identification Name No	
1 (420) Contru		03) Facility Cos		tructure/harbor	General Bud			048100771	Woori Ba
2 (420) Contru 3 (420) Contru		03) Facility Cos		tructure/harbor tructure/harbor		get Dong-Yang		388108534	Sjinhan NongHyup
4 (420) Contru		13) Facility Cos		tructure/harbor		get Samsung	• /	128107995	Woori Ba
	ус а (l	03) 1, 4611.0, 603						208152780	




7) Account Fund Transfer (Request)

	Account fund	d Transfer Re	quest				Inquery	Print Excel	Clear Help
	Fiscal Year	2010 Yea	ır						
	Treasurer	08122524 Minis	stry of Land	ds/Transportation Facilities S	pecial/Transportation & Ma	rine Affair/Yu-Su	Expendit Person Unique	No. E02322 - BOK	•
	Request For Payment Date	2009-04-01	* ~	2009-04-06 🛗			Resolution		
						Funds T	ransfer C	ancel Atfer The Fact Deal	Request Sheet Print
	Request Fo Payment N			Payee Name	Funds Transfer	Depositing Finan Institution	ce Giro Yes OR No	Payee NameDepositin Account No.	
	1 0000030		1 <mark>Sambu</mark>	I	79,268,110	Woori Ba		87602015627	3903
ļ	Short Magazara	Sonioo Dessive M				Funda Ta	anofor Object		
	-	Service Receive Y No At Transfe	r Error				ansfer Object Count		1
	Snort Message Se	ervice Receive Cell No. At Transfe	Phone r Error	010			nsfer Object Sum Amount	79,268	,110)
	Short Mess	sage Service Gover Office	nment ename	Geochang Police Statio	on		HE Fact Deal Fransfer Date		



7) Account Fund Transfer (Result)

Fiscal Year 2010 Image: Second s	Facilities Special/Transportation & Image: special sp
Request For Payment Date 2010-09-01 🛗 ~ 2010-11-08 🛗 (• Fund Transfer Date Payment Date	
Date 2010-09-01 ···· 2010-11-08 ···· (• Fund Transfer Date O Payment Date	ransfer Deal Result
	All
Outgoing Charge Person 0000682 ~ 0000682 Funds realister All Fund Tr	
Resolution No. Contraction Slip number	
Name of Payee	
Delete Partial Fund Transfer	Error Correction Report Print Inquery Journal Slip
No Hesskullon No.	ansfer Amount Fund Transfer Deal []]
	79,268,110 Normal(0000) 전송
	57,249,190 Normal(0000) 전용
	26,422,700 Normal(0000) 전송
4 0001454 0000682 Samsung 2010-09-30 2010-09-30	57,249,190 Normal(0000) 전송
	오이터넷



7) Account Fund Transfer (Journal Slip)

Journa	al Slip					Close
Header						
FY	2010	Ministry	077 Ministry of Lands	JE No.	R2010090772140400	002057
Accounts	21404 Transportation	n Facilities Special/T	ransportation & Marine Affair			
Pjt	120-124-5100-515	1–304 Transporta	tion & Distribution/ Shipping & H	larbor/Major & General Ha	arbor Construction/General Harb	oor/Yu-Su Harbor(New)
Transaction Date	2010-09-30	Entry Date	2010-09-30	Spending Unit	08112279 Ministry of Lan	ds/Transportation Facilities Special/Tra
Budget Classification	420-03 Construction/Fac	cility Cost				
Code Transaction Type	Bill Payment Expenditure	Starting Biz	PROCUREMENT	Point of Entry Time	Account Fund Transfer Request	t
Title of Accou	nts					(Unit: \)
	D	ebtor			Credit	
	Chart of Accounts		Amount	Chart	of Accounts	Amount
	10205 Accounts Paya	able	79,268,110		nal Fund	79,268,110
2	Sum amount		79,268,110	Sur	n amount	79,268,110
•						▼ ▶
	Article about COA/Chart of	A (

		Debtor			Credit	
	Article	Value	Article		Value	
1	OUTLINE	CONSTRUCTION SERVICE_ ESTABLISHMENT COMPLETION	OUTLINE	CONSTRU	UCTION SERVICE_ ESTABLISHMENT COMPLETION	
2	vendor group	central government-General Account	vendor group	centra	I government-General Account	
3	vendor	Sambu	vendor	Sambu		
4	Contract Desc.	Yu-Su Harbor east-seawall Construction	Contract Desc.	Yu-Su	Harbor east-seawall Construction	
5	Contract No.	0000682	Contract No.			1
						-
•						
						close

http://www2,dbrain.go,kr/ifmsweb/srcweb/ac/km/jnb/AcKmJnbJnSlipRsIzF,jsp?AUTH=1111 🥶 인터넷







- Finance Execution Inspection Detail





1) Finance Execution Inspection Detail

Finance Execution Inspection Detail											Inquer	y RIEX	cel C
Fiscal Year 2010 V Mini	stry 24	Ministry of	of Lands				Budget/Fund	ł	All 🗸	Final	~		
Inquiry Stan	1117	! 🔽 1일 [~										
Standard Year m	onth			· ·-		-	·- · -						
	Real Execute	AUT		Private							[2010,	11,08-06	<u>л 2</u>
Ministry Budget/fund Priority	Summarizatio	n FOUN	IDATION Aid	Contribution Aid	i								
(위:백만원)							Accumulati						
		Bu	dget		. .		Budget	ve		F	xecution		
Туре	Original Budget		confirmed Budget (A)		Current budget amount	Biz Count	Amount plan t till this month		EXECUTION OUTPUT		Rate	1	상 태
	Excluding Carryover	Inclding Carryover	Excluding Carryover	Inclding Carryover	(B)		(D) Amount Ar	nnual	(E)	Ratio (E/D)	Ratio (E/A)	Ratio (E/B)	
im Amount	38,331,946	38,705,719	38,513,946	38,887,719	38,951,348	1,124	32,097,702	83.3	27,831,858	86.7	72.3	71.5	
- [5150-317]	20,000	22,041	20,000	22,041	22,041	1	15,042	75.2	13,524	89.9	67.6	61.4	٠
- [5150-318]	25,615	25,615	25,615	25,615	25,615	1	21,004	82.0	20,094	95.7	78.4	78.4	٠
- [5151-301]	5,889	5,889	5,889	5,889	5,889	1	5,889 1	00.0	5,887	100.0	100.0	100.0	٠
- [5151-302]	156,726	159,394	156,726	159,394	163,197	1		83.7	84,391	64.3	53.8	51.7	٠
- [5151-303]	46,457	46,807	46,457	46,807	43,837		36,586	78.8	25,444	69.5	54.8	58.0	
- [5151-304] Yu-Su Harbor(New)	11,694	15,091	11,694	15,091	16,808	1	12,403 1	06.1	12,945	104.4	110.7	77.0	٠
- [5151-305]Ulng(Sa-Dong) Harbor	3,577	4,234	3,577	4,234	6,234	1	3,162	88.4	602	19.0	16.8	9.7	٠
- [5151-306]Hong-Do Harbor	6,520	6,520	6,520	6,520	6,520			73.0	4,030	84.7	61.8	61.8	٠
- [5151-307]Ma-San Harbor Entrance Road	13,430	13,430	13,430	13,430	9,530			65.0	9,530	109.2	71.0	100.0	-
- [5151-308]Dredge of Ma-San Harbor Entr	6,125	6,125	6,125	6,125	5,125			65.0	0	0.0	0.0	0.0	-
- [5151-309]Construction of Su-Gui-Po Crui	11,500	11,500	11,500	11,500	11,500		11,500 1		11,500	100.0	100.0	100.0	-
- [5152-300]	17,380	17,380	17,380	17,380	17,380			98.0	14,894	87.4	85.7	85.7	
- [5152-460]	123,062	143,048	123,062	143,048	143,048			78.0	79,525	82.8	64.6	55.6	
- [5153-300]-	16,600	22,476	16,600		22,476		16,998 1		17,270	101.6	104.0	76.8	-
- [5153-301]	1,500	1,794	1,500	1,794	1,794			99.6	672	45.0	44.8	37.5	-
- [5250-301]	90,000	90,000	90,000	90,000	90,000		90,000 1		90,000	100.0	100.0	100.0	-
- [5251-300]	3,170	3,694	3,170	3,694	3,694			95.5	2,025	66.9	63.9	54.8	-
- 15251-3011	500	1.2/1	500	1.2/1	1.2/1	1	575 1	15 Nİ	535	92.1	107.0	/13.1	



Digital Budget & Accounting System



1) Expenditure Ledger

0	Expenditure Ledger						y 🔍 Excel Clearit Help
ľ	Fiscal Year 2009 💌 년			Ministry	077	Ministry of Lands	R
		sportation Facilities Special/Transportation	& Marine Affair				
	Subtotal YN	3					
						Clear (Check All
	Ministry Accounts Type Accounts Chart of Accounts	Field Section Program Activity	sub Activity				
	BCC Sub BCC						

		All		Fiscal	Fund			Unit	: Won 🔽
	Buc	lget Classification Code		Sub BBC	Budget/modified budget	Carryover from previous year	Expenditure Amount	Carryover for next year	Excess AMOUNT
33	410	Land Buying Amount	00	Land Buying Amount	1,322,290,000,000	16,791,605,910	1,578,531,201,240	96,371,505,340	3,171,395,330
34	420	Construction Cost	01	Survey Design Cost	191,291,000,000	15,062,930,790	145,917,186,740	33,539,771,940	19,642,192,110
35	420	Construction Cost	02	Design Cost	143,097,000,000	13,207,627,330	140.557.928.570	6,897,007,200	7.016.846.260
36	420	Construction Cost	03	Facility Cost	6,325,191,000,000	108,041,758,910	5,902,023,228,020	122,076,813,800	25,252,560,910
37	420	Construction Cost	04	Construction Cost	226,889,000,000	8,408,667,860	235,717,420,960	5,838,280,820	1,403,226,080
38	420	Construction Cost	05	Facility Accessory Cost	21,327,000,000	716,230,500	20,104,878,160	1,206,980,740	880,874,080
39	430	Etc Tangible Asset Amount	01	Asset Acquisition Amount	11,883,010,000	319,720,000	11,817,863,730	52,689,000	32,177,270
40	460	Invest Amount	01	General Invest Amount	1,311,700,000,000	0	1,311,700,000,000	0	0
41	510	Repayment Expenditure	04	Principal Repayment(Advance Collection Amount)	18,667,000,000	0	18,666,400,000	0	600,000
42	510	Repayment Expenditure	05	Interest Repayment(Advance Collection Amount	5,819,000,000	0	5,818,783,160	0	216,840
43	510	Repayment Expenditure	06	Principal Repayment(Sub Lease Foreign Loan Amount) Interest Repayment(Sub Lease Foreign	10,834,661,000	0	16,598,659,980	0	153,939,020
44	510	Repayment Expenditure	07	Interest Repayment(Sub Lease Foreign Loan Amount)	1,539,849,000	0	817,970,250	0	31,161,750
45	610	Move Out Amount	02	Etc Special Fiscal	15,000,000,000	0	15,000,000,000	0	0
46	610	Move Out Amount	03	Public Fund	284,000,000	0	212,999,790	0	71,000,210
47	610	Move Out Amount	05	Non Financial Public Enterprise Capital	36,397,320,000	0	36,397,320,000	0	0
•									•



2) General Ledger

0	General	Ledger										Inquery	Exc	el	Print	Clear	Help :
Ĩ	Fiscal Year	2010	🔽 년	09	▶ 월					Ministry	077	nistry of I d marine		sportation	(2	
	Accounts	21400			ation Facilities	Special/Trar	nsportation	& Marine	Affair							Z,	
	chart of Acounts							~					R				

Monthly Unit (WON)

	Chart of Accounts Name	Previous Remain		Befo	re Mediation of Fisca	al/Fund Settling	Total journalyzed	
		Amount	This Month Debter	This Month Credit	Aggregate Debter	Aggregate Credit	amout before reconcilation	
1	Sum Amount	126,952,164,813,764	89,035,842,770	39,035,842,770	,808,096,445,796	21,808,096,445,796	8,627,886,315,450	
- 77 -	14180104 Etc/Under Construction Road(National Hi	0	0	0	0	-144,980,000	144,980,000	
78	14180201 Land/Under Construction Road(Highway)	0	0	0	0	-175,500,000	175,500,000	
79	14180203 Structure/Under Construction Road(High	0	94,369,000	0	132,870,950	-636,703,616	769,574,566	
80	14180204 Etc/Under Construction Road(Highway)	0	0	0	0	-26,245,000	26,245,000	
81	14180303 Structure/Under Construction Railroad	0	0	0	0	-4,551,866,150	4,551,866,150	_
82	14180401 Land/Under Construction Harbor	0	5,608,460,000	1,759,848,000	68,509,493,490	-29,195,797,477	97,705,290,967	
83	14180402 Building/Under Construction Harbor	0	803,965,000	272,460,000	1,947,102,270	-14,434,386,530	16,381,488,800	
84	14180403 Structure/Under Construction Harbor	0	15,049,427,300	8,749,278,810	256,058,388,270	-47,519,364,024	303,577,752,294	
85	14180404 Etc/Under Construction Harbor	0	0	0	0	-782,342,710	782,342,710	
86	14180601 Land/Under Construction Airport	0	853,600	0	1,603,600	0	1,603,600	
87	14180603 Structure/Under Construction Airport	0	0	0	3,633,389,000	-160,000,000	3,793,389,000	
88	14180703 Structure/Under Construction Etc	0	0	0	697,000,000	195,000,000	502,000,000	
89	14180901 Land/Under Construction Etc	0	0	0	447,277,886	88,840,786	358,437,100	
90	14180902 Building/Under Construction Etc	0	0	0	17,862,000	-2,887,420	20,749,420	
91	14180903 Structure/Under Construction Etc	0	0	0	1,535,411,060	-1,674,464,903	3,209,875,963	
92	14180904 Etc/Under Construction Etc	0	0	0	0	-420,994,000	420,994,000	
93	15040100 Software	4,191,396,190	0	0	37,229,720	0	4,228,625,910	-
•							•	

3) Balance sheet

Balance sheet K Excel P Clear: 5 Help Inquery Print A 8 8 8 2010 09 Ministry of Lands, Transportation 077 년 **Fiscal Year** ¥ ¥ Ministry and marine affairs . 21400 R Accounts Transportation Facilities Special/Transportation & Marine Affair 5 ¥ Level _ ▲ 2010.09 2009.12

		2010		200.	
113	Under Construction Road(National Highway)	0	1,342,050,333,685	0	C
114	Land	0	27,069,345,360	0	C
115	Building	0	16,448,053,200	0	C
116	Structure	0	1,298,387,955,125	0	C
117	Etc	0	144,980,000	0	C
118	Under Construction Road(Highway)	0	971,319,566	0	C
119	Land	0	175,500,000	0	C
120	Structure	0	769,574,566	0	C
121	Etc	0	26,245,000	0	C
122	Under Construction Road(Railway)	0	4,551,866,150	0	C
123	Structure	0	4,551,866,150	0	C
124	Under Construction Road(Harbor)	0	418,446,874,771	0	C
125	Land	0	97,705,290,967	0	C
126	Building	0	16,381,488,800	0	C
127	Structure	0	303,577,752,294	0	C
128	Etc	0	782,342,710	0	C
129	Under Construction Road(Airport)	0	3,794,992,600	0	(-
•					► I